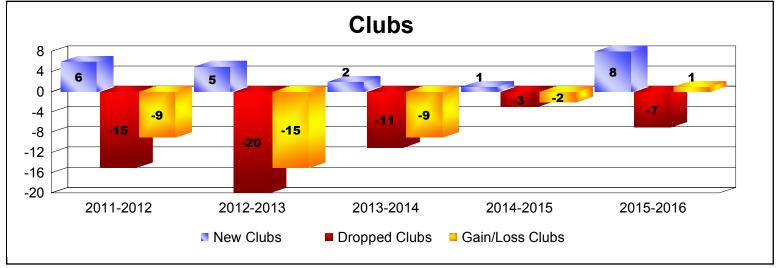
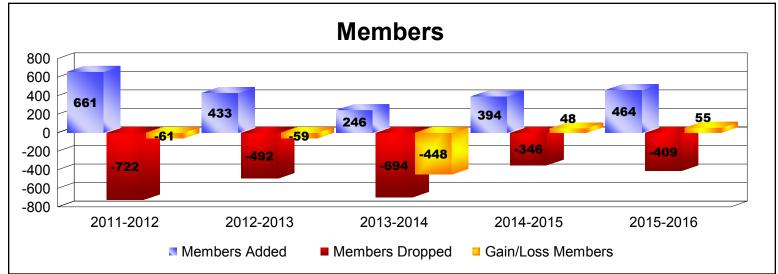
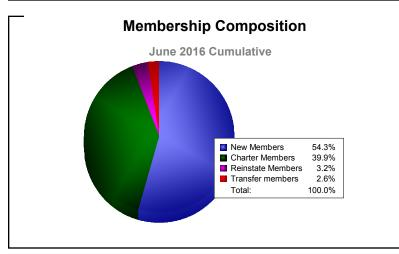
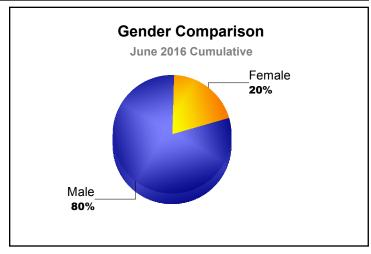
District 305 N1 As of June 2016 Cumulative

Year	New Clubs	Dropped Clubs	Gain/ Loss Clubs	New Members	Charter Members	Reinstate Members	Transfer Members	Total Member Added	Total Members Dropped	Gain/ Loss Members
2011-2012	6	-15	-9	396	121	138	6	661	-722	-61
2012-2013	5	-20	-15	243	108	69	13	433	-492	-59
2013-2014	2	-11	-9	143	79	24	0	246	-694	-448
2014-2015	1	-3	-2	300	33	47	14	394	-346	48
2015-2016	8	-7	1	252	185	15	12	464	-409	55
Average	4	-11	-7	267	105	59	9	440	-533	-93









MBR0065 Page 1 of 1 9/15/2016 10:43:15AM